Outdoor · Pixel RGBW · Field Cuttable

Beamever

Bending Diameter

Features

- Field cuttable & joinable
- Low voltage 24V DC
- Color chasing effects
- IP67 rated, ideal for indoor and outdoor uses
- UV stable without yellowing or cracking over time
- 3 years warranty












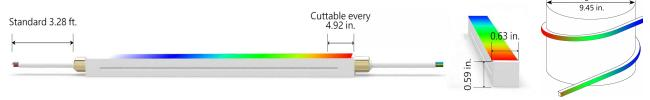








Dimension & Bending



Physical

1 Hy Groan	
Dimensions	0.63" x 0.59" (width x height)
Bend Direction	Vertical bending
Bend Diameter	9.45'' (240mm)
Cutting Interval	4.92'' (125mm)
Field Cuttable	Yes
Housing Material	Dow Corning
Housing Technique	Co-extrusion
Body Color	White
Finish	Matt
Feed Entry	Front, side, bottom
Feed Length	Standard length 3.28'
End Cap	Injected (Factory made only)
Mounting	Clips or channels (rigid or bendable)
Storage Temperature	-40°C(-40°F) to 60°C (140°F)
Ambient Temperature	-40°C(-40°F) to 55°C (131°F)@4.27W
Max. Production Length	98.43ft (30m)

Lumen/ft	4.27W
■R	12
■G	36
■B	9
■W27	61
■W40	65
W53	62
■RGBW40	121
Max. Run Length(ft)	16.4

Performance & Electrical

Voltage	24VDC (23.5Vmin, 24.5Vmax)
Beam Angle	120°
MacAdam	3 steps
Efficacy (lm/W)	28lm/W @RGBW40 4.27W
CRI	N/A
Lumen Maintenance	> 30,000 hours
IP Rating	IP67
Resistance	UV, solvent, saltwater, flame
Dimming	DMX
IC Type	UCS512C2L
Warranty	5 years

Certification & Safety

Certifications	UL
Environment	Dry, damp or wet locations

Outdoor · Pixel RGBW · Field Cuttable

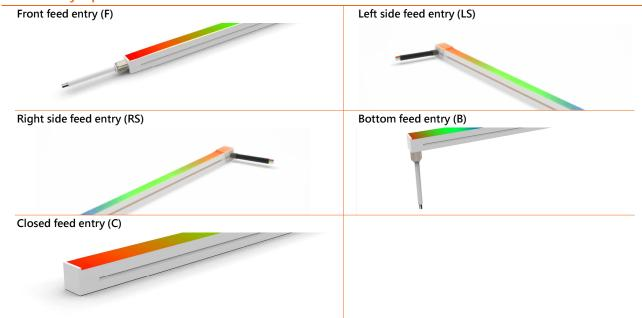


Order Code

Series	Temp./Color	Power	Feed Entry	Connector Wire	End Cap	Length (ft)
Series LN1615TV	Temp./Color PRGBW27 (2700K) PRGBW40 (4000K) PRGBW53 (5300K)	Power 427=4.27W	FF=Front + Front BB=Bottom + Bottom LSLS=Left Side + Left Side RSRS=Right Side + Right Side FC=Front + Closed FB=Front + Bottom FLS=Front + Left Side FRS=Front + Right Side BC=Bottom + Closed BLS=Bottom + Left Side	OW=Open wire 3.28' MFC=Male & female	End Cap IJ=Injected end cap (IP67) *Only available for front/bottom/closed entry SEC=Silicone end cap (IP67) * End caps are added by default	Length (ft) Min 4.92" Max 98.4' Cut Inc 4.92"
			FC=Front + Closed FB=Front + Bottom FLS=Front + Left Side FRS=Front + Right Side BC=Bottom + Closed		and caps are added by detaile	

Example: LN1615TV-PRGBW27-427-FF-OW-IJ-11'

Feed Entry Options



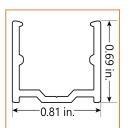
^{*} Customizable—Contact Beamever representatives

Outdoor · Pixel RGBW · Field Cuttable

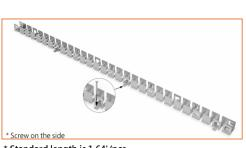
Mounting Options

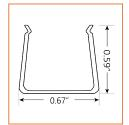




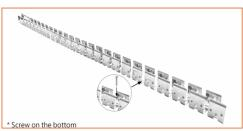


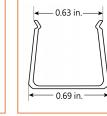
* Standard length is 3.28'/pcs.





* Standard length is 1.64'/pcs.



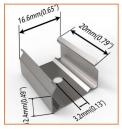


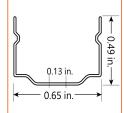
0.65 in.—

0.69 in.

* Standard length is 3.28'/pcs.



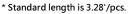


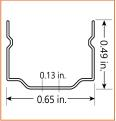


0.81 in.

* Recommend use 1 mounting clip for 1' of neon.







Name	Straight aluminum channel
Code	LN1615-SC
Material	Aluminum
Mounting style	Surface mounted
Length	3.28' (1m)
Width	0.81" (20.5mm)
Height	0.69" (17.6mm)
Internal width	0.61" (15.4mm)

Name	Bendable channel (Side screw)
Code	LN1615-BC-S
Material	Stainless Steel
Mounting style	Surface mounted
Length	1.64' (0.5m)
Width	1.20" (30.4mm)
Height	0.59" (15mm)
Internal Width	0.67" (17mm)

Name	Bendable channel (Bottom screw)
Code	LN1615-BC-B
Material	Stainless Steel
Mounting style	Surface mounted
Length	3.28' (1m)
Width	0.69" (17.5mm)
Height	0.65" (16.6mm)
Internal Width	0.63" (16mm)

Name	Mounting clip
Code	LN1615-CL
Material	Stainless Steel
Mounting style	Surface mounted
Length	0.79" (20mm)
Width	0.65" (16.6mm)
Height	0.49" (12.4mm)
Internal Width	/

Name	Recessed straight channel
Code	LN1615-RSC
Material	Aluminum
Mounting style	Recessed mounted
Length	3.28' (1m)
Width	0.81" (20.5mm)
Height	0.69" (17.6mm)
Internal width	/



Driver Options

Code	Max Load	Input	Output	Dimmable	Class 2	Environment	Size (L*W*H)
Non Dimmable							
KV-24030-ASW	30W	100-277VAC	24V	No	Yes	Dry/damp	6.10*2.12*0.78 inch
KV-24060-ASW	60W	100-277VAC	24V	No	Yes	Dry/damp	7.00*2.40*0.94 inch
KV-24096-ASW	96W	100-277VAC	24V	No	Yes	Dry/damp/wet	9.05*2.75*1.69 inch
KV-24150-ASW	150W	100-277VAC	24V	No	No	Dry/damp/wet	10.07*3.07*1.85 inch
KV-24200-ASW	200W	100-277VAC	24V	No	No	Dry/damp/wet	10.07*3.07*1.85 inch
KV-24300-ASW	300W	100-277VAC	24V	No	No	Dry/damp/wet	10.86*3.07*1.85 inch

^{*} Please refer to the spec sheet of each power supply for more detailed information

Controller Options

Code	Description
DINA-DR micro	DMX 60 channels, DMX Stand Alone controller with 10 scenes, USB connectivity for programming
SLESA-U9	DMX 256 channels, USB connection, stand alone mode with 1 area and 20 scenes
STICK-GA2	DMX 512 channels, ready to use (pre-loaded with 8 scenes and 170 RGB fixtures)
STICK-CW4	DMX 1024 channels, up to 36 scenes stored and directly recalled via 6 touch sensitive buttons

^{*} Please refer to the spec sheet of each controller for more detailed information

Accessories Options (Optional, purchase for extra)

NEON 1615 TV



Name Silicone closed end cap Code LN1615-SEC-C Closed silicone end cap for LINIO



Name Silicone front end cap Code LN1615-SEC-F-5P Silicone end cap front entry with 11.81" black cable, 5 pin



Name Silicone side end cap Code LN1615-SEC-S-5P Silicone end cap side entry with 11.81" black cable, 5 pin



Name Silicone bottom end cap Code LN1615-SEC-B-5P Silicone end cap bottom entry with 11.81" black cable, 5 pin



Name Male and female connectors Code MFC-5P-67 Male and female connectors with 11.81" white cable, 5 pin



Name Extension connectors Code ETC-5P-67-1M Extension Male and female connectors with 1m(3.28ft) white cable, 5 pin



Name Extension connectors Code ETC-5P-67-5M

Extension Male and female connectors with 5m(16.4ft) white cable, 5 pin



Name IP67 Signal connectors

Code SC-5P-67

Male connector and female signal connector with 7.87" cable, 5 pin

Outdoor · Pixel RGBW · Field Cuttable



Name IP67 T connector

Code TC-5P-67

Male connector and female T-shaped connector with 7.87" cable, 5 pin



Name Silicone glue

Code SG

Silicone glue used for silicone end caps



Name Suspension cord

Code LN1615-SPC

Use with the channel

Wiring Diagram

Dimmable

