

Project:	
Туре:	

KVF SERIES

Phase cut /Triac Dimmable LED Driver

Product Features

- Constant Voltage Driver
- Universal Input: 100-277VAC
- Built-in active PFC
- Power Factor: up to 0.98
- Efficiency: up to 83%
- Load: 10-100%
- Protection: short circuit/over load/over heat
- · Dry/damp locations
- Flicker-free
- Dimming options: Triac/Phase/ELV/MLV
- 0-100% dimmable with dimmer



Product Code

KVF	XX	XXX	TDW	X
Series	Voltage	Power	Dimming	Enclosure
	24 -24VDC	096 -96W	Phase cut/Triac Dimmable	J -Junction box

MODEL KVF-24096-TDWJ **CERTIFICATES** FCC UL cUL Class 2

Specifications

op o modulo no		
OUTPUT		
DC Voltage:	24V	
Rated Current:		
Rated Power:		
Voltage Tolerance:		
Voltage Regulation:		
Load Regulation:	±1%	

	INPUT
Voltage Range:	
Frequency:	
Power Factor (Typ.) @full load:	0.98 @120VAC 0.96 @277VAC
THD (Typ.) @full load:	
Efficiency (Typ.) @full load:	
AC Current (Max.):	1.3A @100VAC
Inrush Current (Typ.):	20A, 50%, 1.6ms
Leakage Current:	<0.50mA



	PROTECTION
Short Circuit:	Shut down o/p voltage, re-power on to reset after fault condition is removed
Over Loading:	≤120% hiccup mode, recover automatically after fault condition is removed
Over Temperature:	100°C±10°C shut down o/p voltage, automatically recover after cooling

ENVIRONMENT		
Working Temp.:	-40~ $+60$ °C (-40 ° to 140 °F)	
Working Humidity:	20-90% RH, non-condensing	
Storage Temp., Humidity:	-40~+80°C (-40° to 176°F), 10-95% RH	
Temp. Coefficient:	±0.03%/°C (0-50°C)	
Vibration:	10~500Hz, 5G 10min./1 cycle, period for 60min., each along X, Y, Z axis	

SAFTY & EMC		
Safety Standards:	UL8750+UL1310	
Withstand Voltage:	I/P-O/P: 1.88KVAC	
Isolation Resistance:	I/P-O/P: 100MΩ/500VDC/25°C/70%RH	
EMC Emission:	FCC Part 15 B	

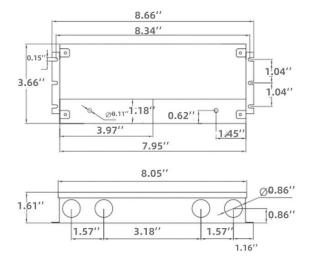
OTHERS	
Net. Weight:	1.3kg
Size:	8.66*3.66*1.61 inch / 220*93*41mm (L*W*H)

Notes:

- 1. All parameters if NOT specially mentioned are measured at 120VAC input, under rated load and 25 °C (77 °F) of ambient temperature.
- 2. To ensure the driver's long life, please derate the output when input voltage is low.



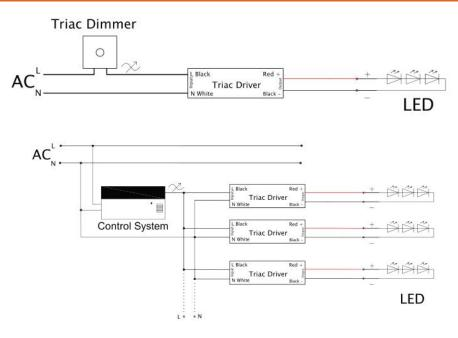
Dimensions



- 1. The input terminal has a 3-pin wire, of which the green wire is to be connected to the ground, black and white connected to AC
- 2. The output terminal has a 2-pin wire, red wire is V+, black wire is V-.

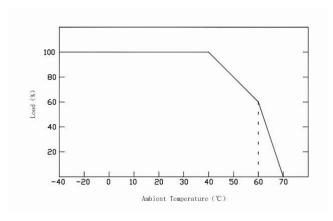
Wiring Diagram

Triac/Phase/ELV/MLV dimming:





Derating Curve



^{*}To ensure the driver's long life, please refer to the Derating Curve and derate according to the ambient temperature.