LED Drivers Specification Sheet



Project:	
Туре:	

Product Features

- Constant Voltage Driver
- Universal Input: 100-277VAC
- With slightly adjustable output voltage
- Power Factor: up to 0.99
- Efficiency: up to 79%
- Load: 10-100%
- Protection: short circuit/over load/over heat
- Dry/damp locations
- Flicker-free
- Dimming options: Triac/Phase/ELV/MLV
- 0-100% dimmable with dimmer







Class 2 Class P

Product Code

MODEL	KVF	-	ХХ	XXX	-	TDW	X
KVF-24030-TDW	Series		Voltage	Power		Dimming	Enclosure
CERTIFICATES			24 -24VDC	030 -30W		Phase cut/Triac Dimmable	J -Junction box
FCC UL cUL Class 2							

Specifications

OUTPUT		
DC Voltage:	24V	
Adj. Voltage Range:	21.5-25.5V	
Rated Current:	1.25A	
Rated Power:		
Voltage Tolerance:		
Voltage Regulation:		
Load Regulation:	±1%	

INPUT		
Voltage Range:	100-277VAC	
Frequency:		
Power Factor (Typ.) @full load:	0.99 @120VAC 0.97 @277VAC	
THD (Typ.) @full load:		
Efficiency (Typ.) @full load:		
AC Current (Max.):	0.5A @100VAC	
Inrush Current (Typ.):		

LED Drivers Specification Sheet

Leakage Current:	<0.50mA		
PROTECTION			
Short Circuit:	Shut down o/p voltage, re-power on to reset after fault condition is removed		
Over Loading:	\leq 120% hiccup mode, recover automatically after fault condition is removed		
Over Temperature:	$100^{\circ}C \pm 10^{\circ}C$ shut down o/p voltage, automatically recover after cooling		

	ENVIRONMENT		
Working Temp.:	-40~+60°C (-40° to 140°F)		
Working Humidity:	20-90% RH, non-condensing		
Storage Temp., Humidity:	-40~+80°C (-40° to 176°F), 10-95% RH		
Temp. Coefficient:	±0.03%/°C (0-50°C)		
Vibration:	10~500Hz, 2G 10min./1 cycle, period for 60min., each along X, Y, Z axis		

SAFTY & EMC		
Safety Standards:	UL8750+UL1310	
Withstand Voltage:	I/P-O/P: 1.88KVAC	
Isolation Resistance:	I/P-O/P: 100MΩ/500VDC/25°C/70%RH	
EMC Emission:	FCC Part 15 B	

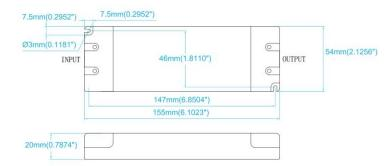
OTHERS			
Net. Weight:	0.21 kg		
Size:	6.10*2.12*0.78 inch / 155*54*20mm (L*W*H)		

Notes:

1. All parameters if NOT specially mentioned are measured at 120VAC input, under rated load and $25 \,^{\circ}$ C (77 $^{\circ}$ F) of ambient temperature.

2. To ensure the driver's long life, please derate the output when input voltage is low.

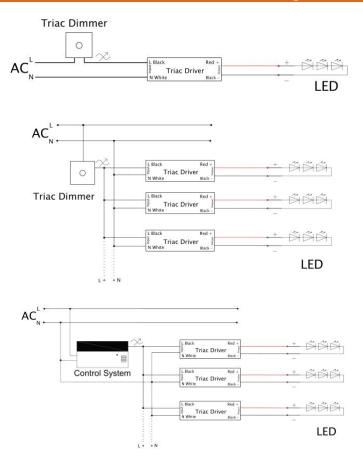
Dimensions



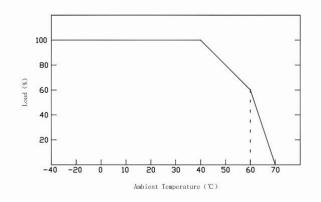
- 1. The input terminal L and N connected to AC.
- 2. The output terminal connected to LED+ and LED-.

Wiring Diagram

Triac/Phase/ELV/MLV dimming:



Derating Curve



*To ensure the driver's long life, please refer to the Derating Curve and derate according to the ambient temperature.