LED Drivers **Specification Sheet**



Project:	
Туре:	

Product Features

- Constant Voltage Driver
- Universal Input: 100-277VAC
- Built-in active PFC
- Power Factor: up to 0.98
- Efficiency: up to 85%
- Load: 10-100%
- · Protection: short circuit/over load/over heat
- Dry/damp locations
- Flicker-free
- Dimming options: MLV, ELV, TRIAC, 0-10V, PWM
- 0-100% dimmable with dimmer



Triac/0-10V/1-10V/Potentiometer/10V PWM 5 in 1 Dimmable LED Driver







Product Code

MODEL	KVG	-	ХХ	ХХХ	-	DW	X
KVG-24060-DWJ	Series		Voltage	Power		Dimming	Enclosure
CERTIFICATES			24 -24VDC	060 -60W		Triac/0-10V/1-1 0V/Potentiomet er/10V PWM 5	J -Junction box
UL, cUL listed, Class 2 unit, Type HL rated, FCC						in 1 Dimmable	

Specifications

OUTPUT		
DC Voltage:	24V	
Rated Current:		
Rated Power:	60W	
Voltage Tolerance:		
Voltage Regulation:		
Load Regulation:		

INPUT		
Voltage Range:	100-277VAC	
Frequency:	47-63Hz	
Power Factor (Typ.) @full load:	0.98 @120VAC 0.95 @277VAC	
THD (Typ.) @full load:		
	83% @120VAC 84% @277VAC	
AC Current (Max.):		
	14A, 50%, 780us @120VAC 16A, 50%, 660us @277VAC	

LED Drivers Specification Sheet

Leakage Current:	<0.50mA		
PROTECTION			
Short Circuit:	Shut down o/p voltage, re-power on to reset after fault condition is removed		
Over Loading:	\leq 120% hiccup mode, recover automatically after fault condition is removed		
Over Temperature:	$100^{\circ}C \pm 10^{\circ}C$ shut down o/p voltage, automatically recover after cooling		

	ENVIRONMENT		
Working Temp.:	-40~+60°C (-40° to 140°F)		
Working Humidity:	20-95% RH, non-condensing		
Storage Temp., Humidity:	-40~+80°C (-40° to 176°F), 10-95% RH		
Temp. Coefficient:	±0.03%/°C (0-50°C)		
Vibration:	10~500Hz, 5G 10min./1 cycle, period for 60min., each along X, Y, Z axis		

SAFTY & EMC		
Safety Standards:	UL8750	
Withstand Voltage:	I/P-O/P: 1.88KVAC	
Isolation Resistance:	I/P-O/P: 100MΩ/500VDC/25°C/70%RH	
EMC Emission:	FCC 47 CFR Part 15, Subpart B	

OTHERS		
Net. Weight:	1.1 kg	
Size:	7.40*3.72*1.57 inch / 188*94.5*40mm (L*W*H)	

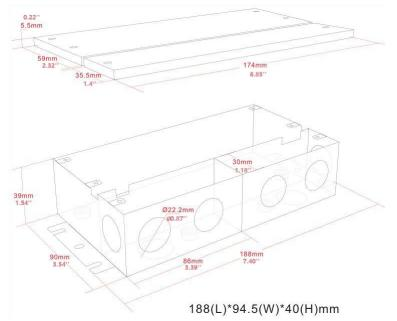
Notes:

1. All parameters if NOT specially mentioned are measured at 120VAC input, under rated load and $25 \,^{\circ}$ C (77 $^{\circ}$ F) of ambient temperature.

2. To ensure the driver's long life, please derate the output when input voltage is low.

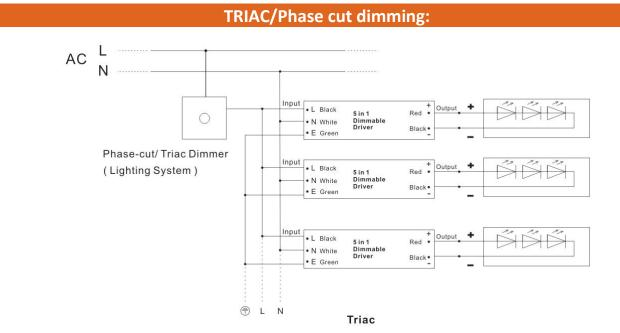


Dimensions



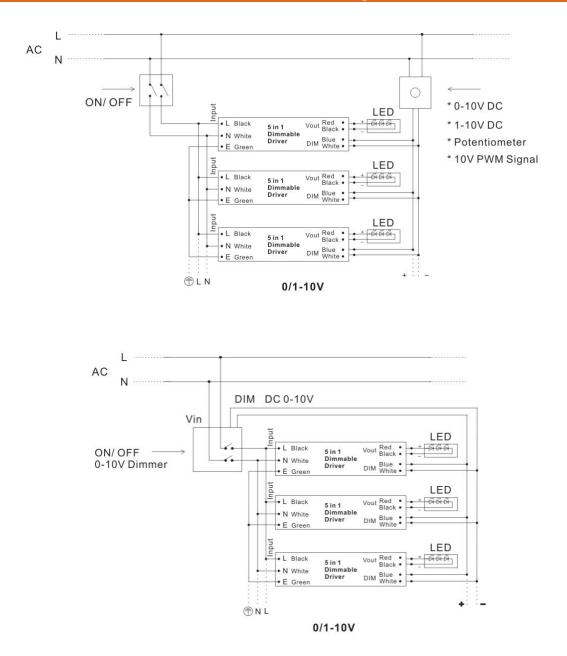
1. The input terminal has a 3-pin wire, of which the green wire is to be connected to the ground, black and white connected to AC L and N.

- 2. The output terminal has a 2-pin wire, red wire is V+, black wire is V-.
- 3. The dimming terminal has a 2-pin wire, purple wire is DIM+, grey wire is DIM-.

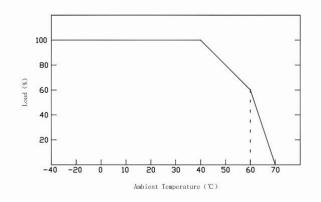


Wiring Diagram

0-10/1-10V dimming:



Derating Curve



*To ensure the driver's long life, please refer to the Derating Curve and derate according to the ambient temperature.