

Project:	
Туре:	

KVD SERIES

0-10V/1-10V/Potentiometer/10V PWM 4 in 1 Dimmable LED Driver

Product Features

- Constant Voltage Driver
- Universal Input: 100-277VAC
- Built-in active PFC
- Power Factor: up to 0.98
- Efficiency: up to 88%
- Protection: short circuit/over load/over heat
- Dry/damp/wet locations
- Dimming options: 0-10V/1-10V/Potentiometer/10V PWM
- 0-100% dimmable with dimmer







Class P

Product Code

MODEL	
KVD-24200-DIM	
CERTIFICATES	
FCC UL cUL	

KVD -	XX	XXX	DIM	X
Series	Voltage	Power	Dimming	Enclosure
	24 -24VDC	200 -200W	0-10V/1-10V/Po tentiometer/10V PWM 4 in 1 Dimmable	J -Junction box

Specifications

OUTPUT		
DC Voltage:	24V	
Rated Current:		
Rated Power:		
Voltage Tolerance:		
Voltage Regulation:		
Load Regulation:		

	INPUT		
Voltage Range:	100-277VAC		
Frequency:	47-63Hz		
Power Factor (Typ.) @full load:	0.98 @120VAC 0.95 @277VAC		
–	<20% @120VAC & 277VAC		
	86% @120VAC 88% @277VAC		
AC Current (Max.):	2.3A @100VAC		
Inrush Current (Typ.):	15A, 50%, 1.4ms @120VAC 30A, 50%, 1.4ms @277VAC		
Leakage Current:			



	PROTECTION
Short Circuit:	Shut down o/p voltage, re-power on to reset after fault condition is removed
Over Loading:	≤120% hiccup mode, recover automatically after fault condition is removed
Over Temperature:	100°C±10°C shut down o/p voltage, automatically recover after cooling

	ENVIRONMENT		
Working Temp.:	-40~+60°C (-40° to 140°F)		
Working Humidity:	20-95% RH, non-condensing		
Storage Temp., Humidity:	-40~+80°C (-40° to 176°F), 10-95% RH		
Temp. Coefficient:	±0.03%/°C (0-50°C)		
Vibration:	10~500Hz, 5G 10min./1 cycle, period for 60min., each along X, Y, Z axis		

SAFTY & EMC		
Safety Standards:	UL8750 + UL1310, class 2 CAN/CSA-C22.2 No.250.13	
Withstand Voltage:	I/P-O/P: 1.88KVAC	
Isolation Resistance:	I/P-O/P: 100MΩ/500VDC/25°C/70%RH	
EMC Emission:	FCC 47 CFR Part 15, Subpart B	

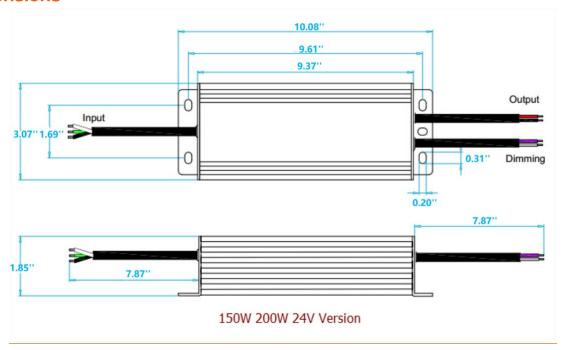
OTHERS		
Net. Weight:	1.5 kg	
Size:	13.38*11.02*7.28 inch / 340*280*185mm (L*W*H)	

Notes:

1. All parameters if NOT specially mentioned are measured at 120VAC input, under rated load and 25 °C (77°F) of ambient temperature.



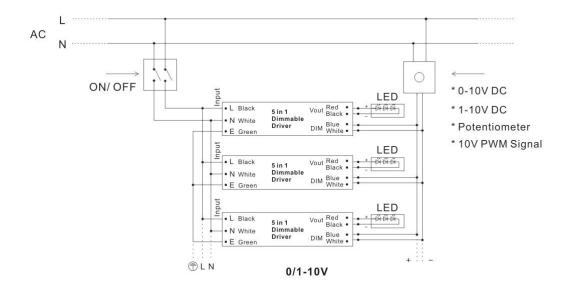
Dimensions

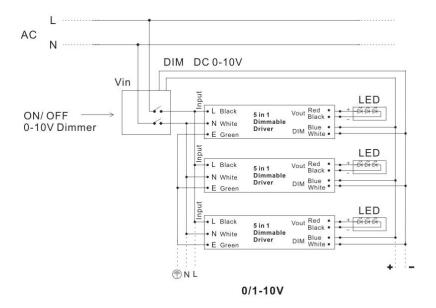


- 1. The input terminal has a 3-pin wire, of which the green wire is to be connected to the ground, black and white connected to AC L and N.
- 2. The output terminal has a 2-pin wire, red wire is V+, black wire is V-.
- 3. The dimming terminal has a 2-pin wire, purple wire is DIM+, grey wire is DIM-.

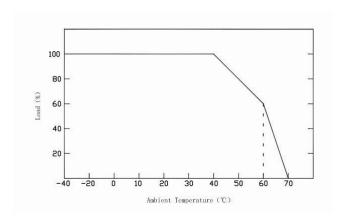
Wiring Diagram

0-10V/1-10V/Potentiometer/10V PWM dimming:





Derating Curve



^{*}To ensure the driver's long life, please refer to the Derating Curve and derate according to the ambient temperature.